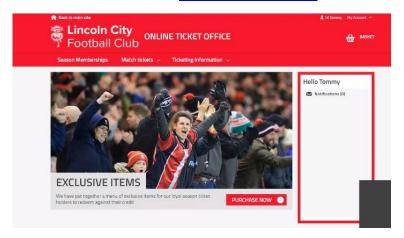
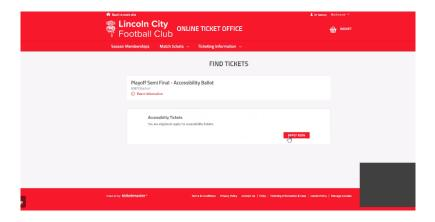
- Please sign into your e-ticketing account:
 - www.eticketing.co.uk/imps
 - or via the website www.weareimps.com select tickets then buy tickets online

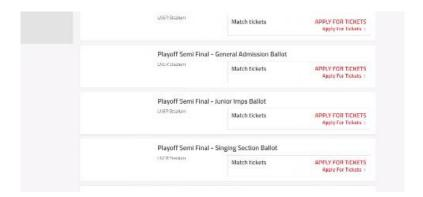


Select Match tickets tab.

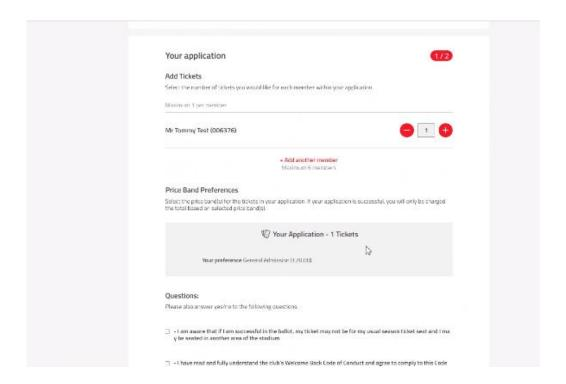


- Select the ticket type that you are eligible for:
 - Accessibility Ballot is for all registered wheelchair and ambulant disabled supporters. You
 will not have to apply for a Personal Assistant as this will be provided automatically.
 - If you are a Junior Imps Member, please select the Junior Imp Ballot.
 - If your season ticket is in Coop Upper 7, please select the Singing Section Ballot.
 - For all other areas please select the General Admission ballot.
 - You will only get access to the Ballot to the area that your season ticket seat was allocated to.

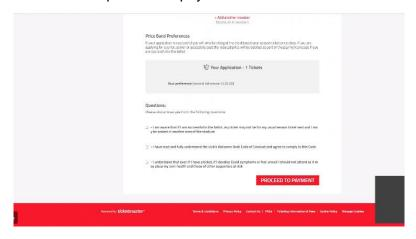




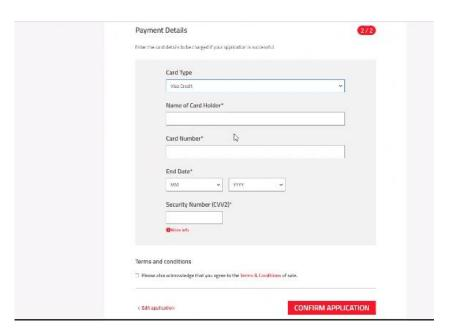
- Add one ticket to enter yourself into the ballot.
 - You can add up to six eligible members to your booking.
 - Members must all be in the same seated area for the ballot that you are entering.



- Please tick each box to agree terms and conditions.
- Select proceed to payment.



- Please enter card details.
 - Payment will not be taken unless you are successful in the Ballot.
 - Ticket prices are set at the General Admission price. The correct concessionary price will be applied and charged if you are successful in the Ballot.



- > Please tick Terms and Conditions.
- Select Confirm Application.

Application Window Closed

- Ballot process commences.
- Sport XR will selects applications at random.
- Both successful and unsuccessful applicants will be informed
- Successful applicants will receive a digital/print at home ticket.